



## THE EFFECT OF HEAT TREATMENT ON THE MICROSTRUCTURE, MECHANICAL PROPERTIES AND DRY SLIDING WEAR BEHAVIOUR OF A356.O REINFORCED WITH GRAPHITE

Amith.D.Gangadhar<sup>1</sup>, M.H. Annaiah<sup>2</sup>, S. Linge Gowda<sup>3</sup>, T.G. Rajiv<sup>4</sup>, Harendra Kumar H.V<sup>5</sup>

P G student, Department of Mechanical Engineering, Acharya Institute of Technology, Bangalore, Karnataka, India <sup>1</sup> Professor and P G Coordinator, Department of Mechanical Engineering, Acharya Institute of Technology Bangalore, Karnataka, India <sup>2</sup>

Professor, Department of Mechanical Engineering, Acharya Institute of Technology, Bangalore, Karnataka, India Assistant Professor, Department of Mechanical Engineering, Acharya Institute of Technology, Bangalore, Karnataka, India

P G student, Department of Mechanical Engineering, Acharya Institute of Technology, Bangalore, Karnataka, India<sup>5</sup>

**ABSTRACT**: In this study, A356.0 alloys were reinforced with varied percentage of Graphite by liquid metallurgy route, heat treated (T6) and tested for microstructure, mechanical properties. Wear tests were conducted using Pin-on-Disc apparatus at a constant sliding velocity of 1m/s and pressure of 0.35 MPa. Microstructure revealed uniform distribution of reinforcement in the matrix resulting in improved mechanical properties and wear resistance compared to un-reinforced material. The ceramic reinforced alloys were found to have improvement in mechanical properties and wear resistance compared to unreinforced alloy which may be attributed to the uniform distribution and improved bonding of reinforcement in the matrix.

**Keywords:** Composites, MMC's, Microstructure, Mechanical behaviour, Heat treatment.

### I. INTRODUCTION

Aluminium-Silicon alloys possess light weight, high specific strength and good heat transfer ability which make them suitable material to replace components made of ferrous alloys. Al-Si alloys are widely used in all types of IC engines such as cylinder blocks, cylinder heads and Pistons. They find applications in aircraft pump parts, aircraft structure and control parts, automotive transmission, aircraft fittings, water cooled cylinder blocks and nuclear energy installations. Both hypoeutectic and hyper-eutectic alloys can be used as useful engine block materials on account of their adequate resistance and high strength to weight ratio. There are quite large numbers of studies made on the mechanical behavior of Al-Si alloys. Attempts are made to increase the strength of Al-Si-Mg by various manufacturing processes, heat treatment, reinforcement of hard and soft reinforcements etc.

In this paper, an attempt is made to study the effect of heat treatment on microstructure, mechanical properties and dry sliding wear behavior of Graphite reinforced A356.0.

Copyright to IJIRSET <u>www.ijirset.com</u> 1038





### II. MATERIALS

A356.0 alloys were reinforced with Graphite and were cast using liquid metallurgy route in the form of cylindrical bars of length 300mm and diameter 25mm. They were heat treated (T6).

 Table I

 CHEMICAL COMPOSITION OF A356.0

Element	Weight %			
Si	7.25			
Mg	0.45			
Fe	0.086			
Cu	0.010			
Mn	0.018			
Ni	0.025			
Zinc	0.005			
Others	0.028			
Al	Balance			

 Table II

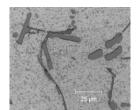
 DESIGNATION OF GRAPHITE REINFORCED ALLOYS

Sl	Alloy/Composite	
No		Designation
1	A356.0	As cast A356.0
2	A356.0 +3% G	3G
3	A356.0+5% G	5G
4	A356.0+10% G	10G

### III. TESTING

### A: Microstructure

The samples for microstructure examination were prepared by following standard metallurgical procedures, etched in etchant prepared using 90 ml water, 4ml of HF, 4ml H2So4 and 2g CrO3 and were examined using Optical Microscope.



**Fig.2.1** Microstructure of A356.0

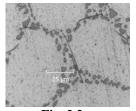


Fig. 2.2 Microstructure of 3G

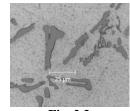


Fig. 2.3 Microstructure of G5




Fig. 2.4 Microstructure of G10

Figures 2.1 to 2.4 show the Microstructures of Heat treated A356.0 and its Composites depicting uniform distribution of ceramic reinforcement (Graphite).

### B: Hardness test

The hardness tests were conducted as per ASTM E10 norms using Brinell hardness tester. Tests were performed at randomly selected points on the surface by maintaining sufficient spacing between indentations and distance from the edge of the specimen.

Copyright to IJIRSET <u>www.ijirset.com</u> 1039

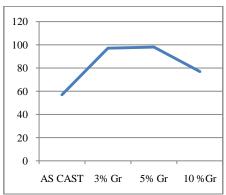




Fig.3.0: Hardness test specimens

### Table III

Alloy Designation	Hardness (B H N)
A356.0	57
3G	97
5G	98
10G	77



**Fig.3.1** Hardness of A356.0 and its composites.

Table III Shows the hardness values of A356.0 alloy and its composites. The hardness of 3G (3% Graphite) is found to be 97 compared to A356.0 alloy with hardness 57 indicating 70.17% increase in hardness. 5G (5% Graphite) has largest value of 98 indicating 71.9% increase in hardness and 10G has hardness of 77 indicating 35.08% increase in hardness when compared to A356.0.

### C: Tension test



**Fig.3.2:** Tensile test specimens

# Table IV Ultimate Tensile Strength (UTS) and ductility (elongation) of Heat treated A356.0 and its composites

Alloy	UTS in MPa	% Elongation	
Designation			
A356.0	136	1.8	
3G	277.73	3.60	
5G	246.88	2.56	
10G	195.54	3.64	

Table IV shows plot of UTS and % elongation values of A356.0 and its composites. It is clear from the table that UTS and Ductility increases with Graphite reinforcement for all composites such as G3, G5 and G10 compared to A356.0. G3 has highest UTS compared to A356.0 and it's other composites. UTS of G3 is 277.73MPa which is 104.2% higher than UTS of A356.0. G10 has 195.54MPa showing 43.3% increase in strength. G5 has 246.88 showing 81.5% increase in strength. The Elongation of G3 is 3.60% which is 100% higher than that of A356.0. Composites G10 and G5 also have improved Ductility which are 102.2% and 42.2% respectively higher than A356.0.

Copyright to IJIRSET www.ijirset.com 1040



#### D: Wear test

### Table V

**** * *							
Alloy Designation	Wear rate, gm/m x10 <sup>-5</sup> Sliding Distance, M						
	300	600	900	1200	1500		
As cast A356.0	1.01	1.22	1.44	1.54	1.75		
G3	0.77	0.93	1.06	1.17	1.28		
G5	0.65	0.71	0.83	0.89	1.03		
G10	0.94	1.1	1.23	1.45	1.58		

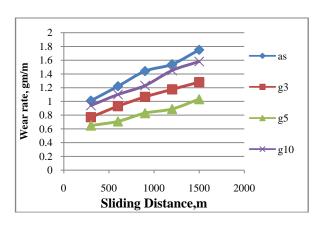


Fig.3.2
Wear rate of as-cast alloy and its composites.

Fig.3.2 shows the plot of Wear rate versus sliding distance of A356.0 and its composites. A356.0 has Wear rate of 1.75x10-5 gm/m where as G3 has 1.28x10-5 showing 26.85% reduction in Wear rate. This reduction in wear rate may be attributed to the increase in hardness achieved due to uniform distribution and bonding of the ceramic in the composite. Composites G5 and G10 have wear rate 1.03x10-5gm/m and 1.58x10-5gm/m respectively. The decreased wear rate of G5 may be attributed to higher percentage of graphite in the composite which act as solid lubricant results in reducing wear rate.

### IV. CONCLUSION

Microstructure indicates uniform distribution of ceramics in the matrix resulting in good bonding of the particulates. The composite with 5% Graphite has highest hardness. Composite with 10% Graphite has highest ductility. The composite with 3% Graphite has highest UTS. The composite with 5% Graphite has lesser wear rate when compared to A356.0 and it's other composites.

### ACKNOWLEDGEMENT

We thank Dr. H. D. Maheshappa, Principal and Management of Acharya institute of Technology, Bangalore India for motivating and providing research facilities at the institute.

### **REFERENCES**

- [1]. S.C.Sharma, A.Ramesh, "Effect of heat treatment on Mechanical properties of particulate reinforced Al6061 composites", Journal of Materials Engineering and Performance, vol.9 (3) (2000) pp.344-349.
- [2]. P.S. and Das, S.K., "High-temperature discontinuously reinforced aluminum" J.Met., 1991, 43, 29-31.
- [3]. Subramanian, C., "Some considerations towards the design of a wear resistant aluminium alloy". Wear, 1992, 155, 193-205.
- [4]. Venkataraman, B. and Sundararajan, G., "The sliding wear behavior of Al-Sic particulate composites-I". Macrobehaviour. Acta. Metall., 1996, 44, 451-460.
- [5]. Rohatgi, P., "Cast aluminum-matrix composites for automotive applications." J. Met., 1991, 43, 10-15.
- [6]. Raiahi, A. R., Alpas, A. T. "The Role of Tribo-Layer on the Sliding Wear Behaviour of Graphitic Aluminium Matrix Composites" Wear 251 2001: pp. 1396 1401.
- [7]. Mohan, S., Pathak, J. P., Gupta, R. C., Srivastava, S. "Wear Behavior of Graphitic Aluminium Composite Sliding under Dry Conditions" Wear 93 2002: pp. 1245 1251.
- [8]. Hashim, J., Looney, L., Hashmi, M. S. J. "Particle Distribution in Cast Metal Matrix Composites". Part I Journal of Materials Processing Technology 123 2002: pp. 251 257.
- [9]. Zhou, W., Xu, Z. M. "Casting of SiC Reinforced Metal Matrix Composites" Journal of Materials Processing Technology 63 1997: pp. 358 363.
- [10]. Singh, M., Mondal, D. P., Modi, O. P., Jha, A. K. "Two-Body Abrasive Wear Behaviour of Aluminium Alloy-Sillimanite Particle Reinforced Composite", Wear 253 1993: pp. 557 – 368.

Copyright to IJIRSET www.ijirset.com 1041





- [11]. Sharma, S. C., Krishna, M. "Dry Sliding Wear of Garnet Reinforced Zinc/Aluminium Metal Matrix Composites", Wear 251 2001: pp. 1408 1413.
- [12]. Das, S. V., Prasad, T. R., Ramachandran. "Microstructure and Wear of (Al-Si Alloy) Graphite Composite", Wear 133 1998: pp. 187–194.
- [13]. Korkut, M. H. "Effect of Particulate Reinforcement on the Wear Behaviour of Aluminium Matrix Composites", Material Science and Technology 20 2004: pp. 73 81.
- [14]. Park, B. G., Crosky, A. G., Hellier, A. K. Material "Characterization and Mechanical Properties of Al2O3-Al Metal Matrix Composites", Journal of Material Science 36 2001: pp. 2417 2426.

### **BIOGRAPHY**



Mr. Amith.D.Gangadhar obtained his B.E Mech from SIT, Tumkur, in 2009 and is a P G student (M Tech Machine Design) at Acharya institute of Technology, Bangalore. He is a Member of American Society of Mechanical Engineers (ASME).



M.H. Annaiah ME, MBA is working as Professor and PG Co-ordinator in the Department of Mechanical Engineering at Acharya Institute of Technology, Bangalore, Karnataka. A double Post graduate in Engineering and Management science, Prof M.H.A. graduated in Mechanical Engineering from BMS College of Engineering, Bangalore in 1975, obtained M.E. (Machine Design) from University Visvesvaraya College of Engineering, Bangalore. He holds Life Time Membership of Indian Society for Technical Education

(LMISTE). He has authored about 12 books in the field of Engineering such as Machine Design (reference book in NIT Jamshedpur), strength of materials, Engineering Drawing, Engineering Graphics and Computer Aided Engineering drawing (VTU reference book). He has number of publication in International journals. Prof M.H.A is former chairman (Board of Examiners) Bangalore University and is Research scholar at JNTU Hyderabad, Andhra Pradesh.



Prof S.Linge Gowda B.E, M Tech (KREC) is working as Professor in the Department of Mechanical Engineering at Acharya Institute of Technology, Bangalore, Karnataka. He has worked as professor and HOD of Automobile Engineering of PES College of Engineering, Mandya, and Fellow Institution of Engineers (FIE). He is a Life member of of Indian Society for Technical Education (LMISTE) and was chairman, Board of Examiners, Mysore and VTU, Karnataka. At present, he is member (BOE) PES college of Engineering, Mandya. He has published 2 papers in International Journals.



T.G.Rajiv B.E., M.Tech, is presently working as an Assistant Professor in the Department of Mechanical Engineering of Acharya Institute of Technology, Bangalore. He is a post graduate in machine design from BIT, Bangalore. His key research area of interest is MMC's and PMC's composites. He has published 2 papers

in International Journals.



Mr. Harendra kumar H.V obtained his B.E Mech from EWIT, Bangalore in 2009 and is a P G student (M Tech Machine Design) at Acharya institute of Technology, Bangalore. He holds associate membership of American Society of Mechanical Engineers. He has published 10 papers in International Journals.

Copyright to IJIRSET www.ijirset.com 1042